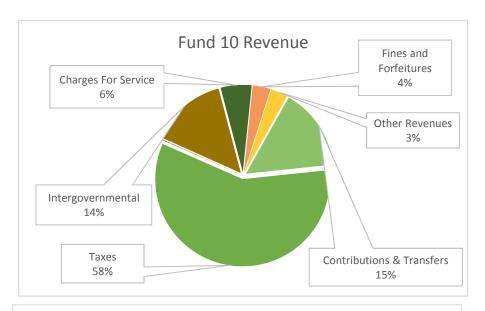
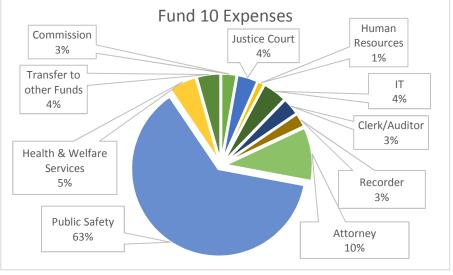


Fund 10 General Fund
Revenues

= 0 00	
Revenues	
Taxes	18,141,913
Licenses and Permits	27,500
Intergovernmental	4,416,835
Charges For Service	1,788,770
Fines and Forfeitures	1,035,500
Other Revenues	986,300
Contributions & Transfers	4,734,287
Total Revenues	31,131,105
Expenses	
Commission	797,650
Justice Court	1,081,700
Public Defender	874,261
Human Resources	346,300
IT	1,268,800
Clerk/Auditor	917,950
Recorder	725,600
Attorney	2,829,340
Auditing & Insurance	307,605
Facility Maintenance	771,600
Elections	60,400
Public Safety	17,837,219
Motor Pool Department	51,000
Health & Welfare Services	1,455,000
Contingent	202,117
Contributions	58,000
Transfer to other Funds	1,244,026
Miscellaneous	302,537
Total Expenses	31,131,105







Fund 11 B&C Trust Fund

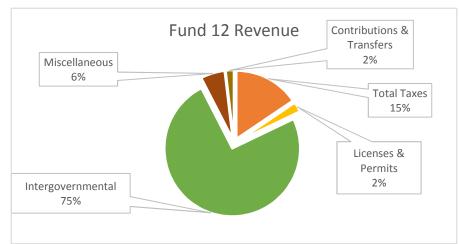
Total Revenues 2,732,500 Total Expenses 2,732,500

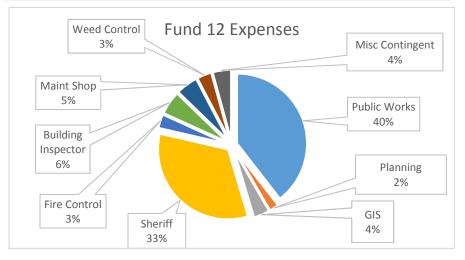
Fund 12 Municipal Service Special Rev.

Revenues

Total Taxes	1,000,000
Licenses & Permits	150,000
Intergovernmental	4,800,113
Charges for Services	37,500
Miscellaneous	365,534
Contributions & Transfers	121,200
Total Revenues	6,474,347
Expenses	
Public Works	2,556,413

Public Works 2,556,413 **Planning** 139,500 GIS 242,400 Sheriff 2,150,000 Fire Control 207,833 353,500 **Building Inspector** Maint Shop 328,620 Weed Control 219,800 Misc Contingent 276,281 **Total Expenses** 6,474,347



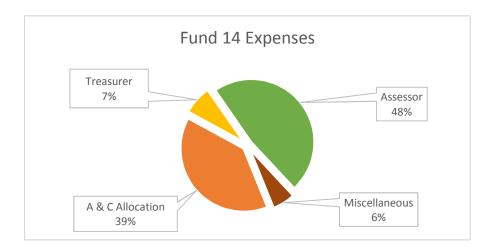




Fund 14 Asset / Collection Fund

R٤	v	en	116	25

ricveriacs	
Taxes	6,702,723
Charges for Services	32,000
Contributions/Tranfers	-
Total Revenues	6,734,723
Expenses	
A & C Allocation	2,473,652
Treasurer	466,750
Assessor	3,023,800
Transfers	-
Misc. Contingent	401,831
Miscellaneous	368,690
Total Expenses	6,734,723



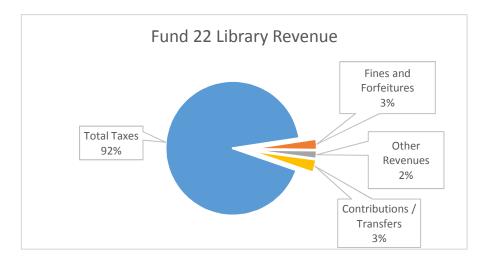
Fund 20 Children's Justice Ctr

Total Revenues	250,750
Total Expenses	250,750

Fund 22 County Library

Revenues

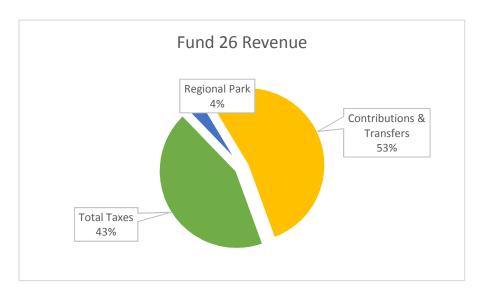
Total Taxes	3,538,102
Intergovernmental	7,000
Fines and Forfeitures	100,000
Other Revenues	75,000
Contributions / Transfers	119,708
Total Revenues	3,839,810
Expenses	
Library Grants	-
Library Operations	3,765,110
Miscellaneous Expenses	74,700
Total Expenses	3,839,810

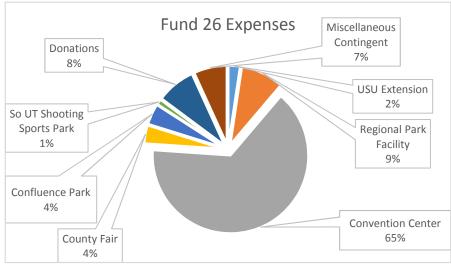


Page 3 of 6



Fund 23 Habitat Conservation Plan	
Total Revenues	3,052,812
Total Expenses	3,052,812
Fund 24 Council on Aging	
Total Revenues	1,448,201
Total Expenses	1,448,201
Fund 25 Tourism Office	
Total Revenues	9,510,192
Total Expenses	9,510,192
5 1050 . 5 5	
Fund 26 County Recreation Fund	
Revenues	
Total Taxes	3,175,000
Regional Park	261,700
County Fair	147,400
Contributions & Transfers	3,889,345
Total Revenues	7,473,445
Expenses	
USU Extension	176,650
Regional Park Facility	660,532
Convention Center	4,848,050
County Fair	279,800
Confluence Park	320,000
So UT Shooting Sports Park	80,000
Donations	600,000
Miscellaneous Contingent	508,413
Total Expenses	7,473,445







Fund 27 Economic Development Fund (Site Select Plus)

Total Revenues 367,000 Total Expenses 367,000

Fund 28 Grant and Endowment

Total Revenues 810,967

Expenses

Predator Control Grant 2,000
Drug Court 188,000
Emergency Operations 620,967
Total Expenses 810,967

Fund 30 RAP Tax Special Fund

Total Revenues 3,000,000
Total Expenses 3,000,000

Fund 31 Sports & Outdoor Rec Fund

Total Revenues 1,001,700 Total Expenses 1,001,700

Fund 33 Debt Service Fund

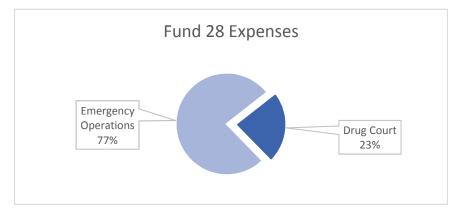
Total Revenues 2,909,646 Total Expenses 2,909,646

Fund 45 Capital Projects

Total Revenues 4,242,079
Total Expenses 4,242,079

Fund 52 Flood Control - Cap Projects

Total Revenues 858,000 Total Expenses 858,000





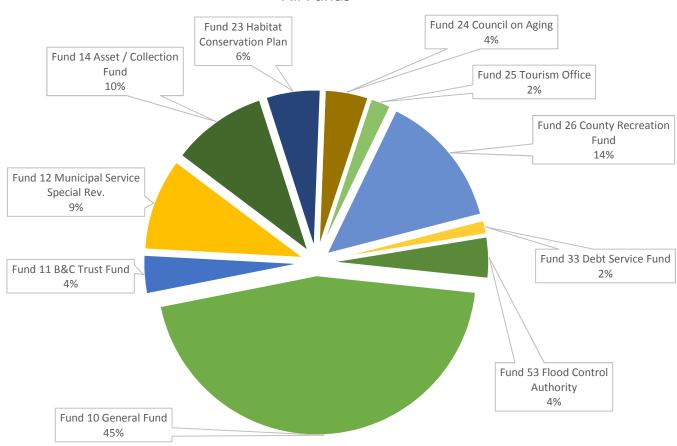
Fund 53 Flood Control Authority

Total Revenues 6,008,000 Total Expenses 6,008,000

Fund 76 Payroll

Total Revenues 5,200,000
Total Expenses 5,200,000

All Funds



Page 6 of 6